

# Japan Trauma Data Bank Report 2021 (2019.1-2020.12)

# Japan Trauma Care and Research

The Japanese Association for the Surgery of Trauma (Trauma Registry Committee) The Japanese Association for Acute Medicine (Committee for Clinical Care Evaluation)







#### Names of all hospitals submitting data to the JTDB. (N=292, Part 1)

Sapporo City General Hospital Nikko Memorial Hospital Sapporo Medical University Hospital Teine Keijinkai Hospital Hokkaido University Hospital **Hokuto Hospital Hokkaido Medical Center** Asahikawa Red Cross Hospital Sapporo Tokushukai Hospital Hakodate Municipal Hospital Sapporo Higashi Tokushukai Hospital Kushiro City General Hospital **Hachinohe City Hospital** Hirosaki University School of Medicine & Hospital **Aomori Prefectural Central Hospital** Iwate Medical University Hospital Iwate Prefectural Kuji Hospital **Iwate Prefectural Central Hospital Osaki Citizen Hospital Tohoku University Hospital** Sendai City Hospital Ishinomaki Red Cross Hospital Sendai Medical Center South Miyagi Medical Center **Akita Red Cross Hospital Akita University Hospital** Yamagata Prefectural Central Hospital Nihonkai General Hospital **Ohta Nishinouchi Hospital Aizu Central Hospital Fukushima Medical University Hospital** Niigata City General Hospital Niigata University Medical & Dental Hospital Niigata Prefectural Shibata Hospital **Uonuma Kikan Hospital Tsukuba Medical Center Hospital** Ibaraki Seinan Medical Hospital **Mito Medical Center** University of Tsukuba Hospital **Ibaraki Prefectural Central Hospital** Mito Saiseikai General Hospital **Dokkyo Medical University Hospital** Jichi Medical University Hospital Saiseikai Utunomiya Hospital **Gunma University Hospital** Maebashi Red Cross Hospital Takasaki General Medical Center

**Ota Memorial Hospital** Saitama Red Cross Hospital Kawaguchi Municipal Medical Center Dokkyo Medical University Koshigaya Hospital National Defense Medical College Hospital Saitama Medical University Medical Center Saitama Medical University International Medical Center Kuki General Hospital **Fukava Red Cross Hospital** Jichi Medical University Saitama Medical Center Saitama City Hospital Funabashi Municipal Medical Center Asahi General Hospital Nippon Medical School Chiba Hokusoh Hospital Chiba Emergency Medical Center Kameda General Hospital **Kimitsu Chuou Hospital** Juntendo University Urayasu Hospital **Chiba University Hospital** Matsudo City General Hospital Jikei University Kashiwa Hospital **Tokyo Women's Medical University Yachiyo Medical Center** Tokyo Bay Urayasu Ichikawa Medical Center Chiba Rosai Hospital Eastern Chiba Medical Center **Goi Hospital** Showa University Hospital **Tokyo Medical Center** Department of Social Medicine, School of Medicine, Nihon University National Disaster Medical Center **Musashino Red Cross Hospital** Nippon Medical School Tama Nagayama Hospital **Teikvo University Hospital** National Center for Global Health and Medicine Tokyo Women's Medical University Medical Center East Nippon Medical School Hospital **Kvorin University Hospital** Surugadai Nihon University Hospital **Tokyo Women's Medical University Hospital Ohme Municipal General Hospital** Nihon University Itabashi Hospital Tokyo Medical and Dental University Hospital **Tokyo Metropolitan Bokutoh Hospital Tokyo Metropolitan Hiroo Hospital Tokyo Medical University Hospital** Tokyo Medical University Hachioji Medical Center

**Keio University Hospital** St. Luke's International Hospital **Toho University Omori Medical Center** University of Tokyo Hospital **Showa General Hospital** Tokyo Saiseikai Central Hospital National Center for Child Health and Development Shirahigebashi Hospital Japanese Red Cross Medical Center **Tokyo Metropolitan Tama Medical Center** Kokushikan University Juntendo University Nerima Hospital Showa University Northern Yokohama Hospital Yokohama Medical Center St. Marianna University School of Medicine Hospital Kanto Rosai Hospital Yokohama City University Medical Center **Tokai University Hospital** Showa University Fujigaoka Hospital **Kitasato University Hospital** Yokosuka General Hospital Uwamachi Yokohama City Minato Red Cross Hospital Nippon Medical School Musashikosugi Hospital Saiseikai Yokohama-city East Hospital Shonan Kamakura General Hospital Yokohama Municipal Citizens Hospital **Odawara Municipal Hospital** Yokosuka Kyosai Hospital Hiratsuka City Hospital **Fujisawa City Hospital** Yokohama Rosai Hospital Yokohama Sakae Kyosai Hospital Shin-Yurigaoka General Hospital **Ebina General Hospital** Kawasaki Municipal Hospital Saiseikai Yokohama-shi Nanbu Hospital Yamanashi Prefectural Central Hospital Saku Central Hospital Advanced Care Center Shinshu University Hospital **Aizawa Hospital** Suwa Red Cross Hospital **Iida Municipal Hospital Ina Central Hospital** Nagano Red Cross Hospital **Nagano Municipal Hospital** Chuno Kosei Hospital **Gifu University Hospital** 



#### Figure 1B

#### Names of all hospitals submitting data to the JTDB. (N=292, Part 2)

Takayama Red Cross Hospital **Ogaki Municipal Hospital** Gero City Kanayama Hospital Seirei Mikatahara General Hospital Numazu City Hospital Shizuoka Red Cross Hospital Shizuoka Saiseikai General Hospital Juntendo University Shizuoka Hospital Shizuoka General Hospital Shizuoka Tokushukai Hospital **Chutoen General Medical Center** Fujieda Municipal General Hospital Hamamatsu University Hospital Seirei Hamatsu General Hospital Aichi Medical University Hospital Nagoya Ekisaikai Hospital Social Insurance Chukyo Hospital **Okazaki** City Hospital Toyohashi Municipal Hospital Daiyukai General Hospital **Fujita Health University Hospital** Nagova City University Hospital Handa City Hospital Kasugai Municipal Hospital Komaki City Hospital Nagova Medical Hospital Japanese Red Cross Nagoya Daini Hospital **Ichinomiya Municipal Hospital Mie University Hospital Mie Perfectural General Medical Center Toyama Prefectural Central Hospital Toyama University Hospital** Kouseiren Takaoka Hospital Tonami General Hospital Ishikawa Prefectural Central Hospital **Fukui Prefectural Hospital** University of Fukui Hospital **Omihachiman Community Medical Center** Saiseikai Shigaken Hospital **Kyoto Daini Red Cross Hospital Kvoto Medical Center Rakuwakai** Otowa Hospital **Fukuchiyama City Hospital** Kyoto Daiichi Red Cross Hospital

Uji-Tokushukai Medical Center **Kyoto Prefectural University of Medicine Kyoto Okamoto Memorial Hospital Kyoto University Hospital Rinku General Medical Center Osaka Mishima Emergency Medical Center** Kinki University Hospital Kishiwada Tokushukai Hospital **Osaka University Hospital Osaka City General Hospital** Kansai Medical University Takii Hospital **Osaka City University Hospital** Saiseikai Senri Hospital Osaka General Medical Center **Osaka Medical Center** Nakakawachi Medical Center of Acute Medicine Kansai Medical University Hirakata Hospital Sakai City Medical Center **Osaka Police Hospital Osaka Red Cross Hospital Kobe University Hospital** Hyogo Emergency Medical Center **Toyooka Hospital** Tajima Emergency & Critical Care Medical Center **Public Muraoka Hospital** Kansai Rosai Hospital Hyogo Prefectural Nishinomiya Hospital Hyogo Prefectural Kakogawa Medical Center Hyogo Prefectural Awaji Hospital Hospital of Hyogo College of Medicine Kobe City Medical Center General Hospital **Steel Memorial Hirohata Hospital** Himeji Emergency, Trauma and Critical Center Nara Prefectural General Medical Center Nara Medical University Hospital Kindai University Nara Hospital Wakayama Medical University Hospital Japanese Red Cross Wakayama Medical Center **Tottori University Hospital** Shimane University Hospital **Shimane Prefectural Central Hospital Okayama University Hospital Tsuyama Chuo Hospital** 

Kawasaki Medical School Hospital Kurashiki Central Hospital Japan Red Cross Okayama Hospital Hiroshima Prefectural Hospital Chugoku Rosai Hospital **Hiroshima University Hospital** Kure Medical Center Fukuvama City Hospital JA Onomichi General Hospital Yamaguchi University Hospital Kanmon Medical Center **Tokuyama Central Hospital** Yamaguchi Grand Medical Center **Tokushima Prefectural Miyoshi Hospital Tokushima Prefectural Kaifu Hospital Tokushima Prefectural Central Hospital** Taoka Hospital Tokushima Red Cross Hospital Kagawa University Hospital Kagawa Prefectural Central Hospital Ehime Prefectural Central Hospital Ehime University Hospital Ehime Prefectural Niihama Hospital Kochi Medical Center **Chikamori Hospital** Kochi Red Cross Hospital Kitakyushu General Hospital Kokura Memorial Hospital Saiseikai Fukuoka General Hospital **Fukuoka University Hospital** St. Maria's Hospital **Kurume University Hospital Iizuka Hospital Ohtemachi Hospital** Kitakyushu Municipal Yahata Hospital Kyushu University Hospital Fukuoka Wajiro Hospital **Fukuoka Red Cross Hospital** Fukuoka Higashi Medical Center Shinyukuhashi Hospital Kyushu Medical Center Saga-ken Medical Center Koseikan Saga University Hospital



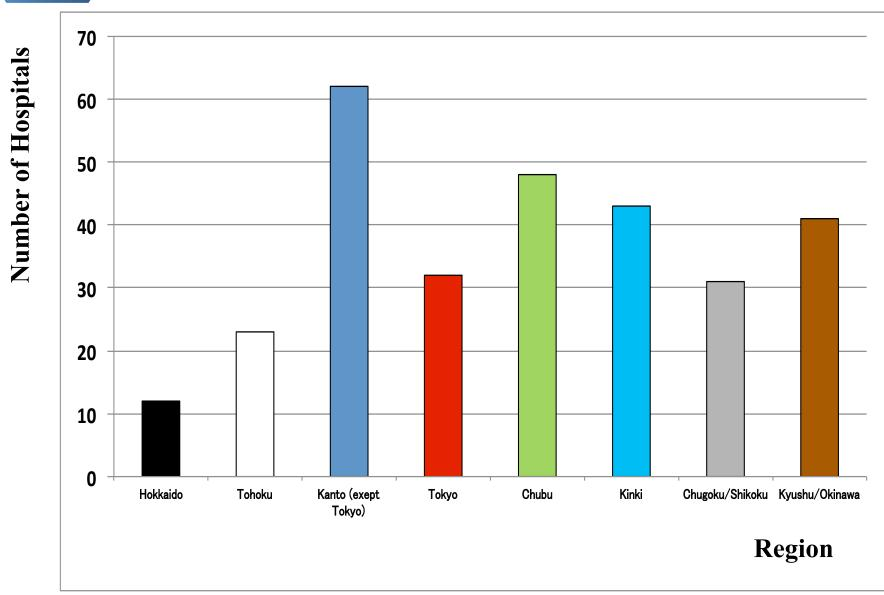
#### Figure 1C

#### Names of all hospitals submitting data to the JTDB. (N=292, Part 3)

**Ureshino Medical Center** Nagasaki Medical Center Nagasaki University Hospital Arao Municipal Hospital Kumamoto Red Cross Hospital **Kumamoto Medical Center** Saiseikai Kumamoto Hospital **Oita University Hospital** Almeida Memorial Hospital Miyazaki Prefectural Miyazaki Hospital Miyazaki University Hospital Miyazaki Zenjinkai Hospital Miyakonojo Regional Medical Center Miyazaki Prefectural Nobeoka Hospital Osumikanoya Hospital Kagoshima City Hospital Yonemori Hospital **Urasoe General Hospital** Nakagami Hospital **Okinawa Prefectural Chubu Hospital Okinawa Prefectural Hokubu Hospital Ryukyu University Hospital Tomishiro Central Hospital** Okinawa Prefectural Nanbu Medical Center / Nanbu Child **Medical Center** 

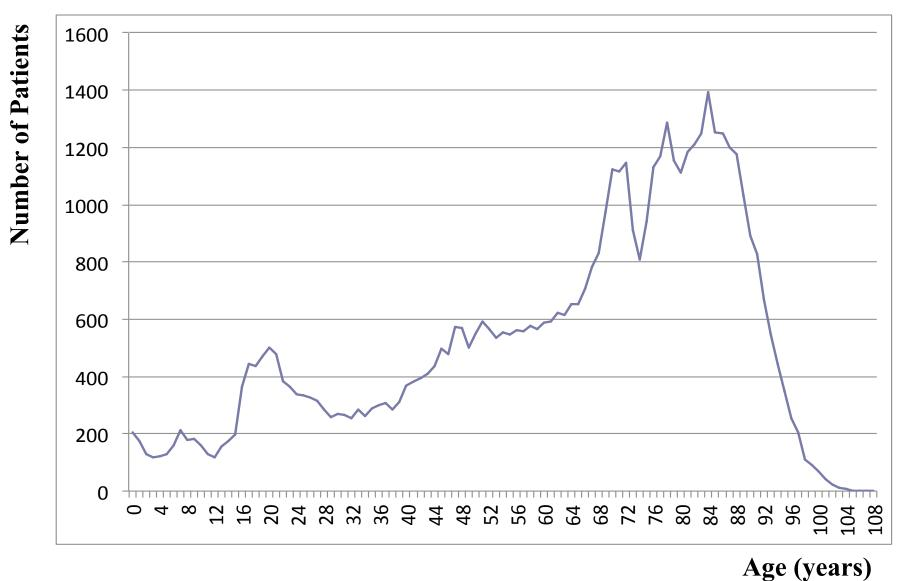


## **Figure** 2 Number of Hospitals Submitting to the JTDB by Region.

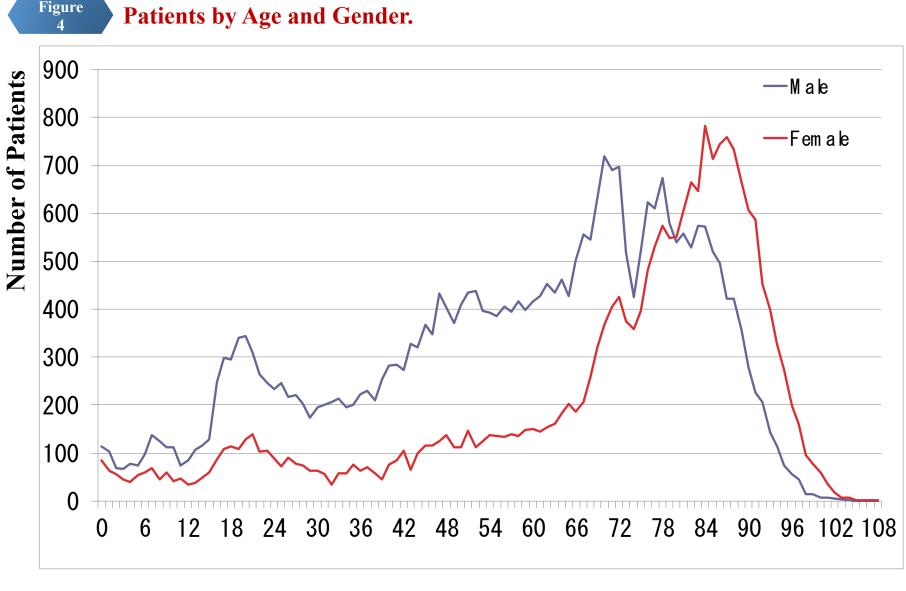




# **Solution Second Seco**



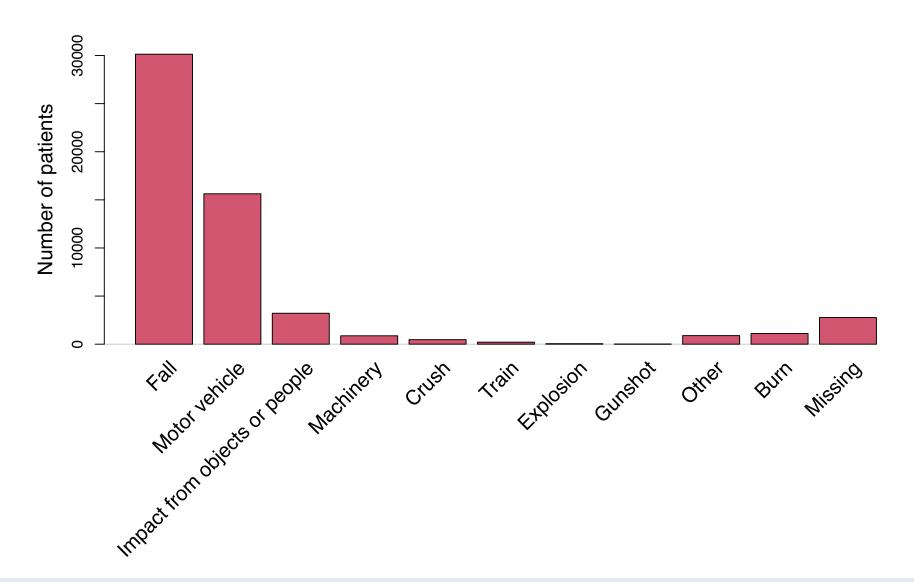




Age (years)







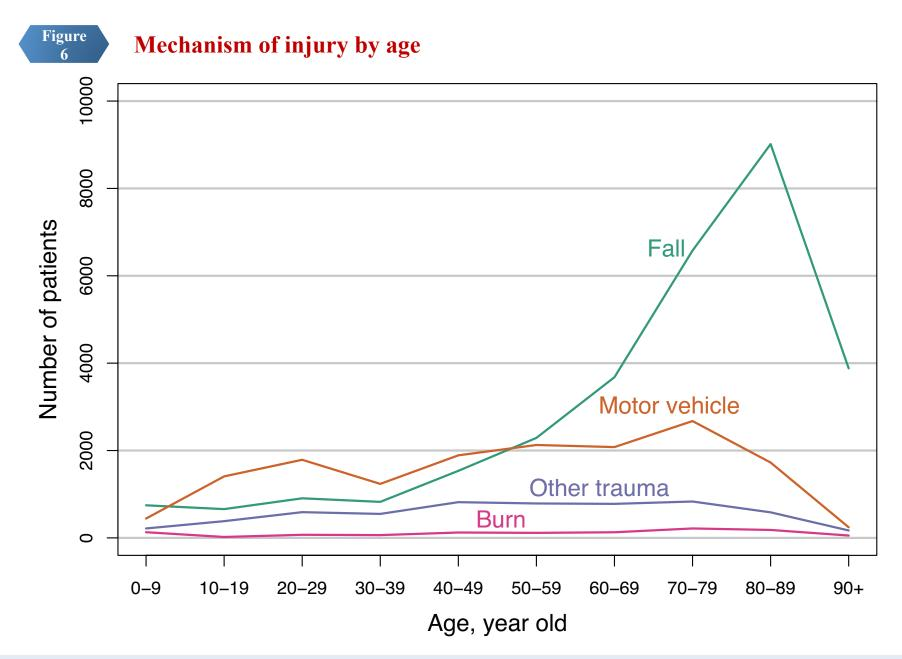


Table

## Patients by mechanism of injury

Mechanism of injury	Patients (n)	Patients by mechanism of injury (%)
Fall	30137	54.4
Motor vehicle	15631	28.2
Impact from objects or people	3213	5.8
Machinery	872	1.6
Crush	472	0.9
Train	211	0.4
Explosion	54	0.1
Gunshot	7	0.0
Other	892	1.6
Burn	1109	2.0
Missing	2771	5.0

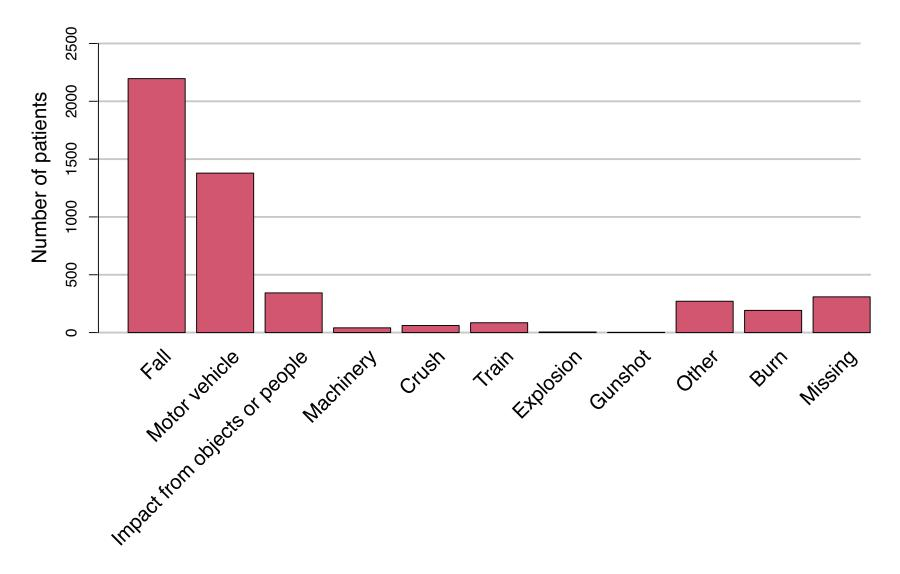




© Japan Trauma Care and Research 2021. All Rights Reserved Worldwide











Case fatality at each age category (Case Fatality=number of deaths divided by the number of patients at each category x 100 by age)



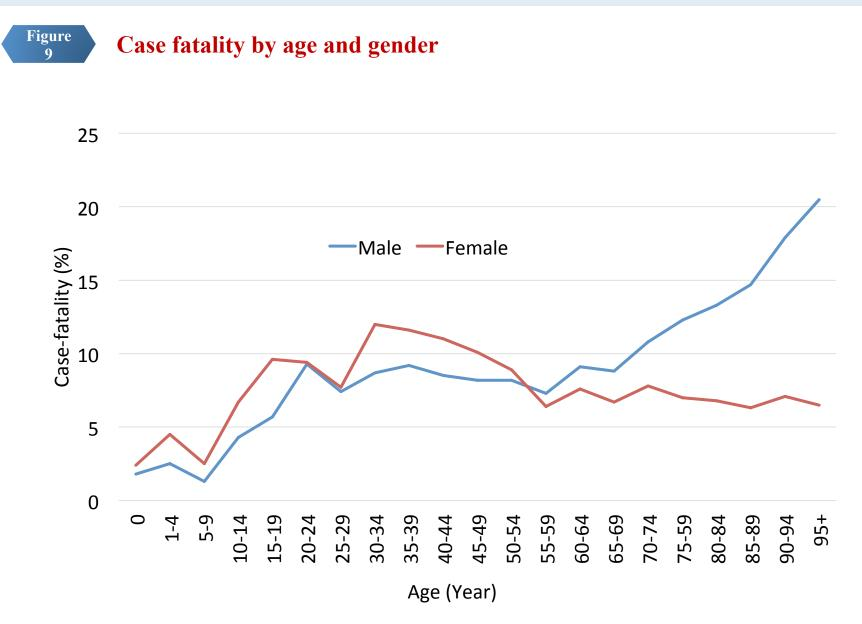
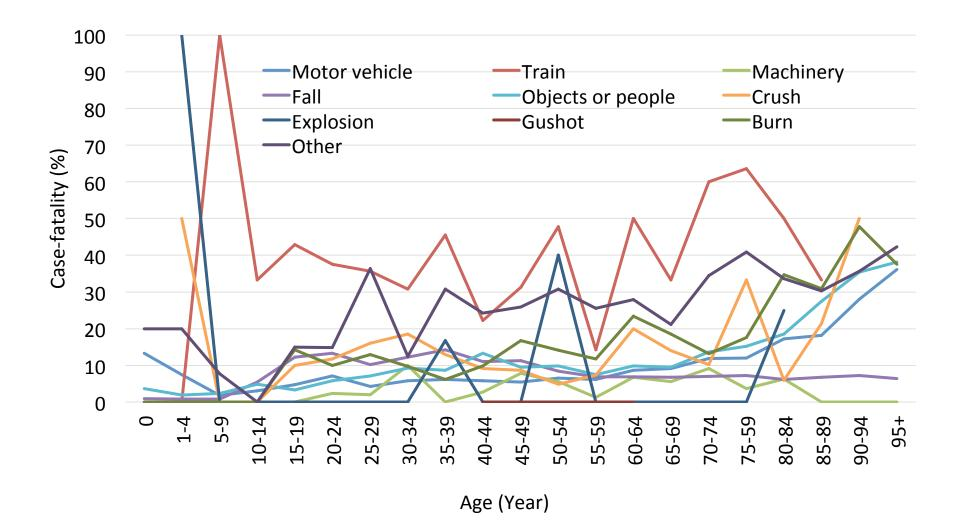




Figure 10

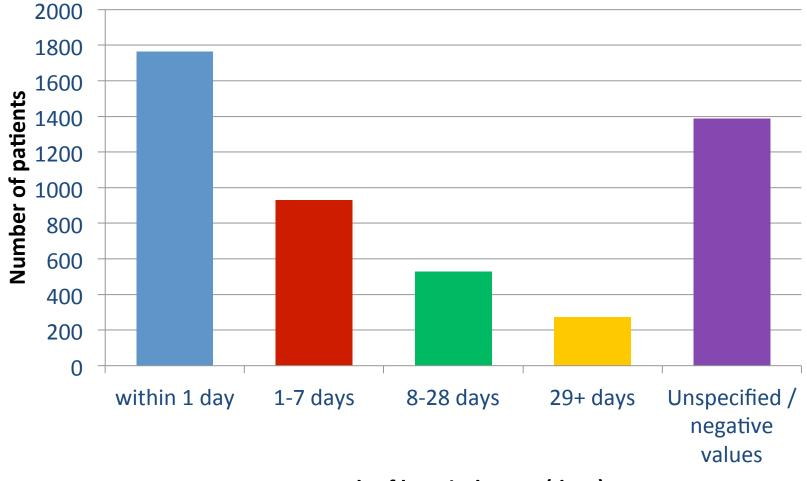
Case fatality by mechanism of injury and age



Figure

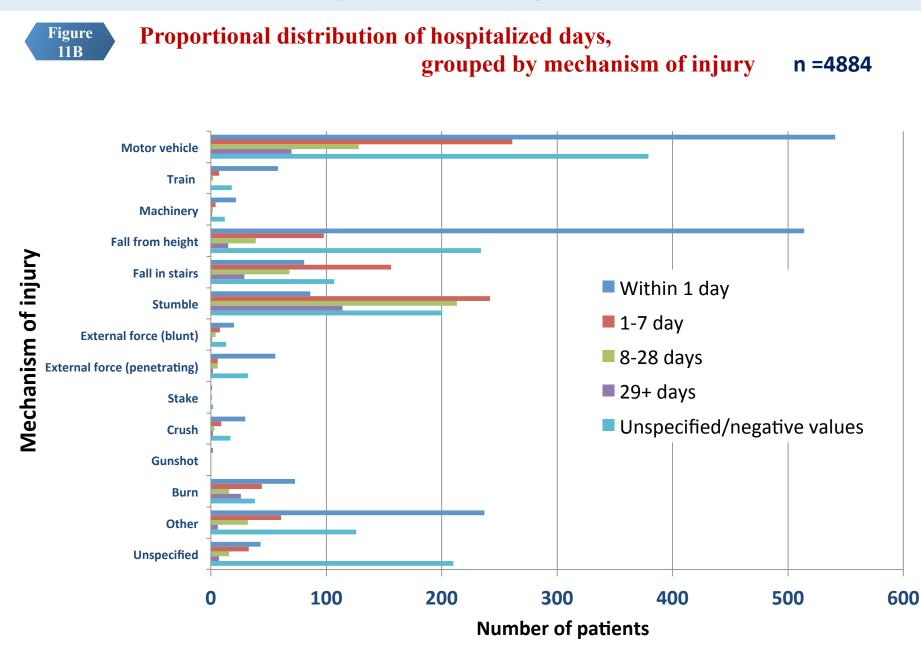
**11A** 

Proportional distribution of hospitalized days in death cases n =4,884



Length of hospital satay (days)

Japan Trauma Data Bank Report 2021



Table<br/>12Proportional distribution of hospitalized days, grouped by mechanism of injury.<br/>n =55369

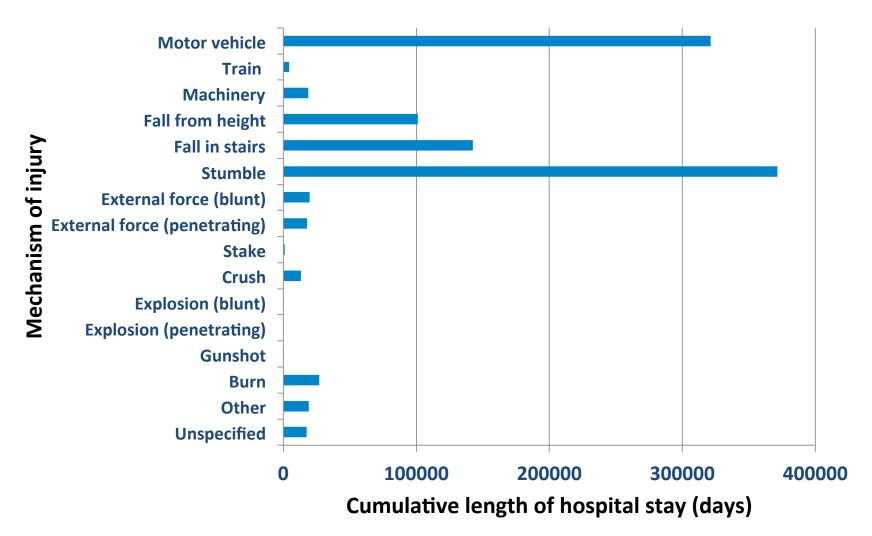
	Motor vehicle	Train	Machinery	Fall from height	Fall in stairs	Stumble	External force (blunt)	External force (penetrating)
Within 1 day	992	73	53	575	296	478	76	105
1-7 day	4380	25	255	795	2034	3499	527	430
8-28 days	5610	39	323	1360	3113	10078	473	390
29+ days	3959	50	215	1301	1641	3922	195	183
Unspecified	690	24	26	353	218	474	39	71

	Stake	Crush	Explosion (blunt)	Explosion (penetrating)	Gunshot	Burn	Other	Unspecified
Within 1 day	6	44	0	1	2	122	286	58
1-7 day	35	77	3	0	1	363	443	194
8-28 days	32	165	7	0	4	276	422	415
29+ days	8	159	4	0	0	329	228	196
Unspecified	5	27	0	0	0	58	151	1908

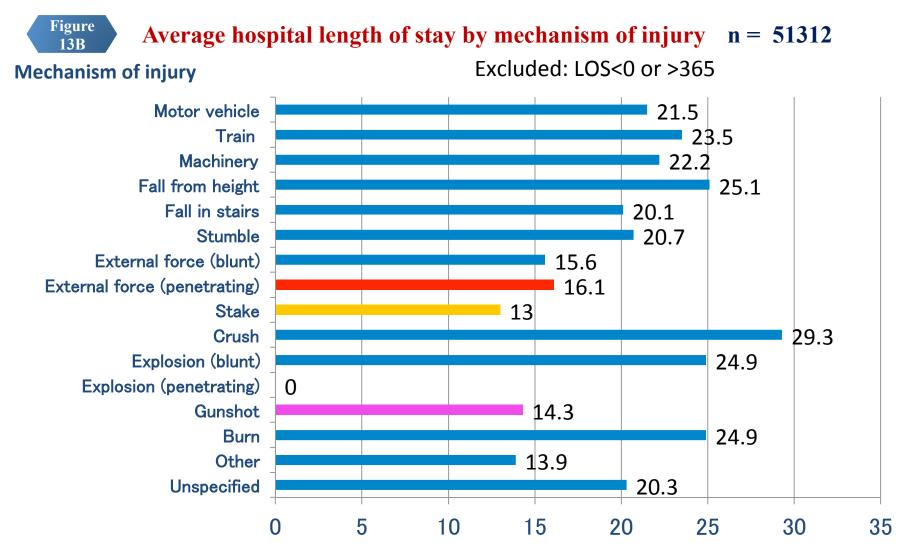


#### Total hospital length of stay by mechanism of Injury n = 51312Over all total hospital length of stay was 1,075,416 days.

Excluded: LOS<0 or >365







Average length of hospital stay (Days)

"hospitalization within 1 day" is set as "0", the average length of hospitalization may be underestimated.

Table 13

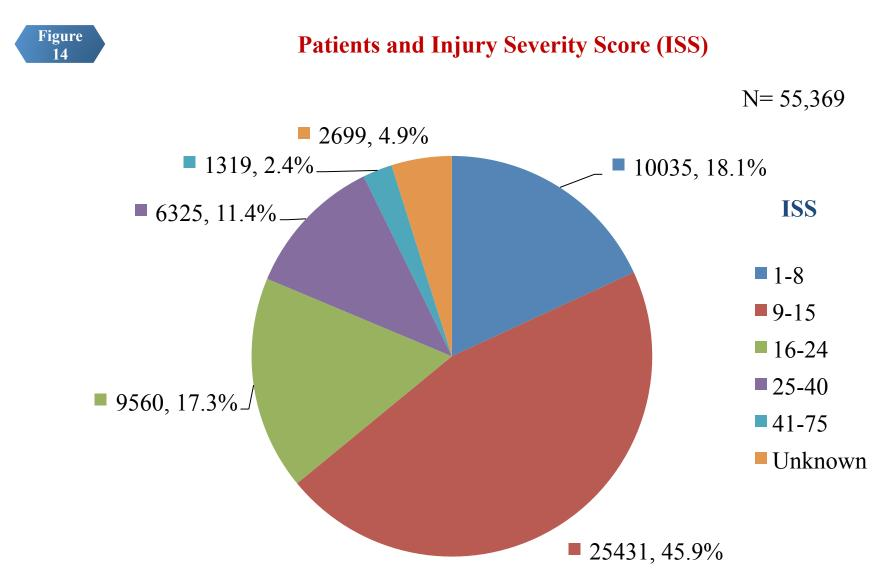
#### Total and average hospital length of stay by mechanism of injury n = 51312

	Number of patients	%	Total	Average
Motor vehicle	14935	29.1	321222	21.5
Train	187	0.4	4400	23.5
Machinery	846	1.6	18765	22.2
Fall from height	4030	7.9	101200	25.1
Fall in stairs	7084	13.8	142405	20.1
Stumble	17971	35.0	371382	20.7
External force (blunt)	1271	2.5	19860	15.6
External force (penetrating)	1108	2.2	17819	16.1
Stake	81	0.2	1057	13.0
Crush	445	0.9	13034	29.3
Explosion (blunt)	14	0.0	348	24.9
Explosion (penetrating)	1	0.0	0	0.0
Gunshot	7	0.0	100	14.3
Burn	1090	2.1	27107	24.9
Other	1379	2.7	19205	13.9
Unspecified	863	1.7	17512	20.3

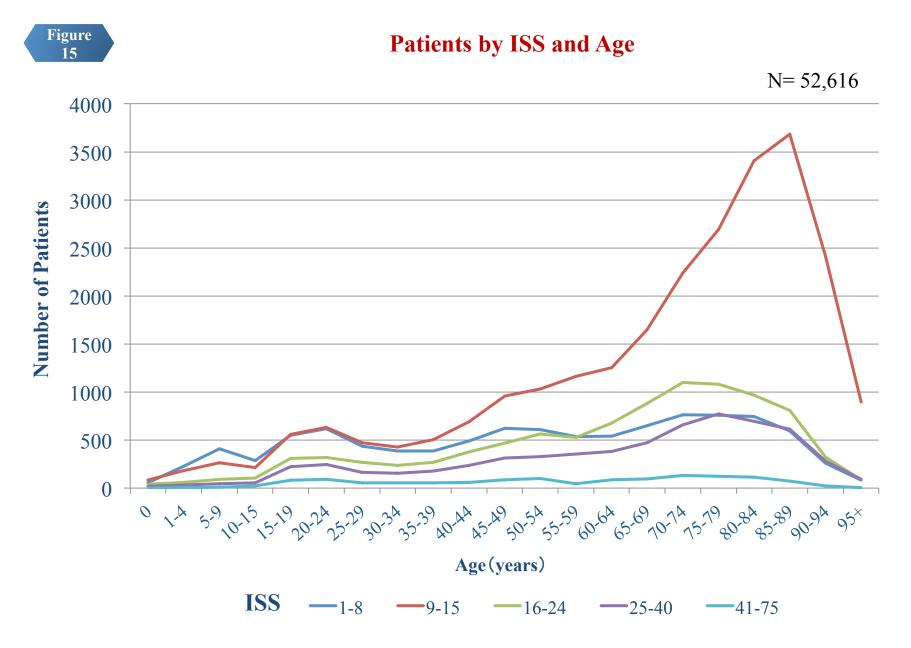
Excluded: LOS<0 or >365

"hospitalization within 1 day" is set as "0", the average length of hospitalization may be underestimated.











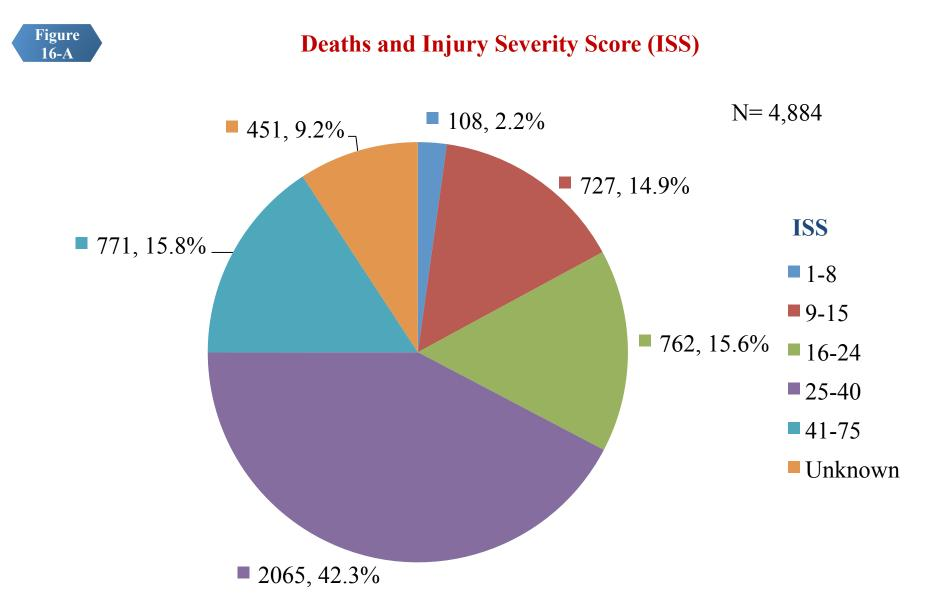
Japan Trauma Data Bank Report 2021



### Patients by ISS and Age

Age ISS	0	1-4	5-9	10-1 5	15-1 9	20-2 4	25-2 9	30-3 4	35-3 9	40-4 4	45-4 9	50-5 4	55-5 9	60-6 4	65-6 9	70-7 4	75-7 9	80-8 4	85-8 9	90-9 4	95+	Unkn own	Total
1-8	56	227	409	287	549	619	438	385	388	493	621	610	535	540	652	764	761	747	594	261	82	17	10035
9-15	84	184	262	212	559	631	471	428	505	691	960	1033	1164	1256	1650	2238	2693	3405	3686	2410	893	16	25431
16-24	40	58	90	103	308	320	270	235	266	376	470	563	527	678	882	1098	1080	969	807	324	85	11	9560
25-40	19	34	47	57	221	245	162	155	178	238	313	326	356	381	473	659	773	695	615	282	90	6	6325
41-75	1	4	9	25	81	89	57	56	54	58	87	98	47	85	97	130	124	115	72	22	4	4	1319
Unknow n	6	37	43	54	197	164	123	78	103	139	170	169	175	130	194	216	253	219	135	78	13	3	2699
Total	206	544	860	738	1915	2068	1521	1337	1494	1995	2621	2799	2804	3070	3948	5105	5684	6150	5909	3377	1167	57	55369



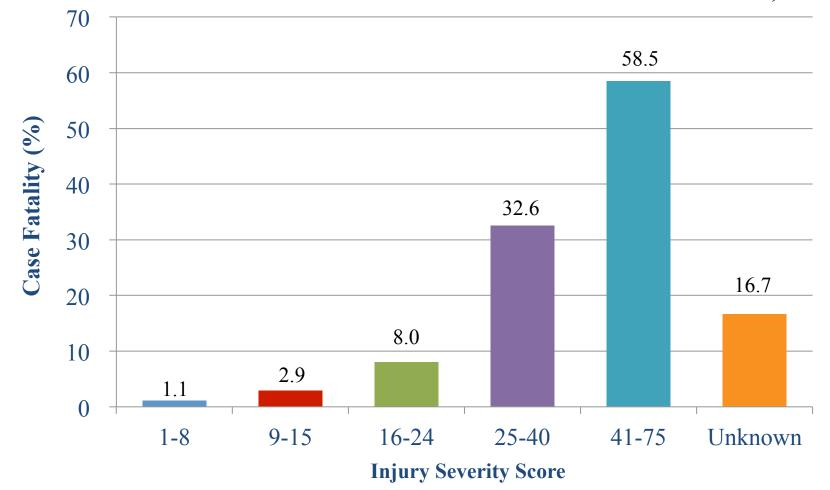




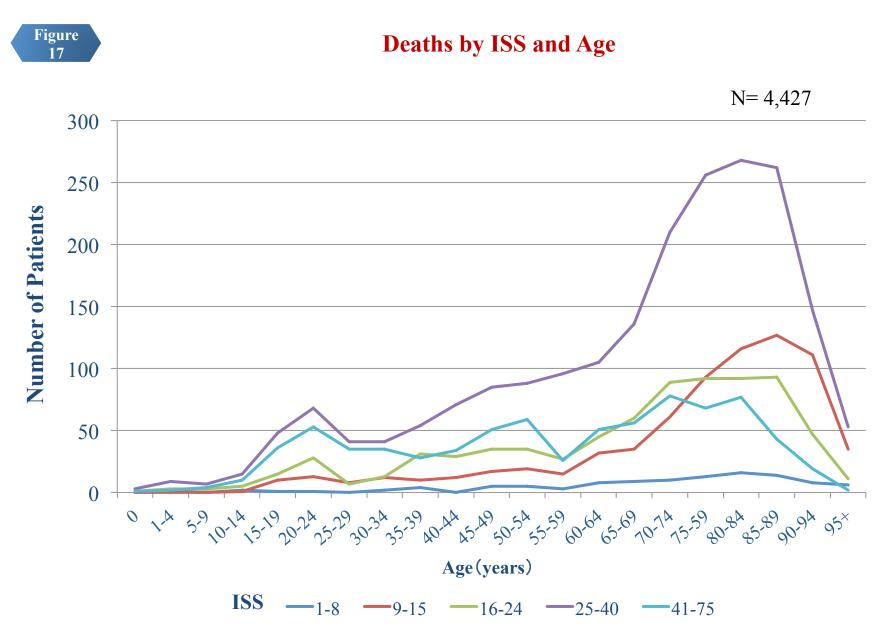


### **Case Fatality by Injury Severity Score (ISS) Range**

N= 55,369







<sup>©</sup> Japan Trauma Care and Research 2021. All Rights Reserved Worldwide

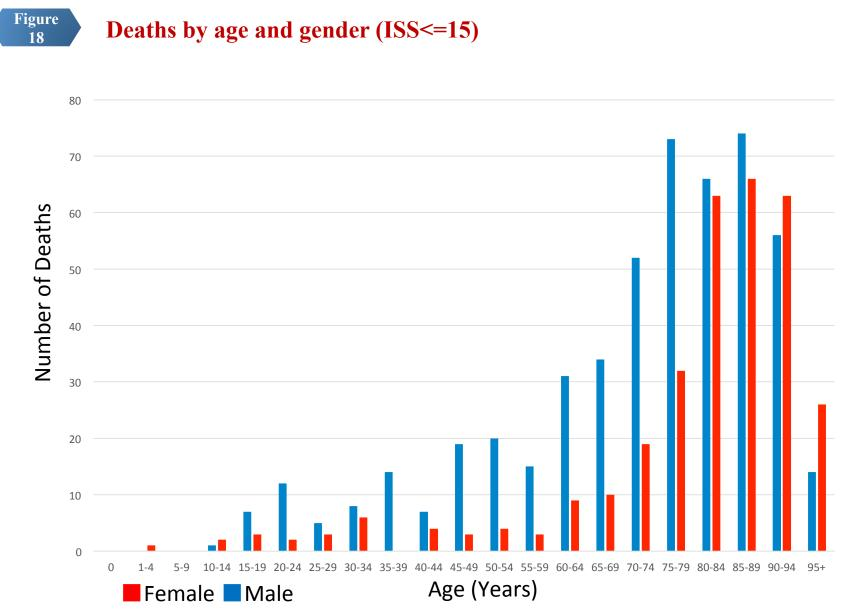




## **Deaths by ISS and Age**

AGE ISS	0	1-4	5-9	10-14	15-19	20-24	25-29	30-34	35-39	40-44	45-49	50-54	55-59	60-64	65-69	70-74	75-59	80-84	85-89	90-94	95+	Total
1-8	0	1	0	2	1	1	0	2	4	0	5	5	3	8	9	10	13	16	14	8	6	108
9-15	0	0	0	1	10	13	8	12	10	12	17	19	15	32	35	61	93	116	127	111	35	727
16-24	1	3	3	5	15	28	7	13	31	29	35	35	27	45	60	89	92	92	93	47	11	761
25-40	3	9	7	15	48	68	41	41	54	71	85	88	96	105	136	210	256	268	262	147	53	2063
41-75	1	2	4	10	36	53	35	35	28	34	51	59	26	51	56	78	68	77	43	19	2	768
Total	5	15	14	33	110	163	91	103	127	146	193	206	167	241	296	448	522	569	539	332	107	4427

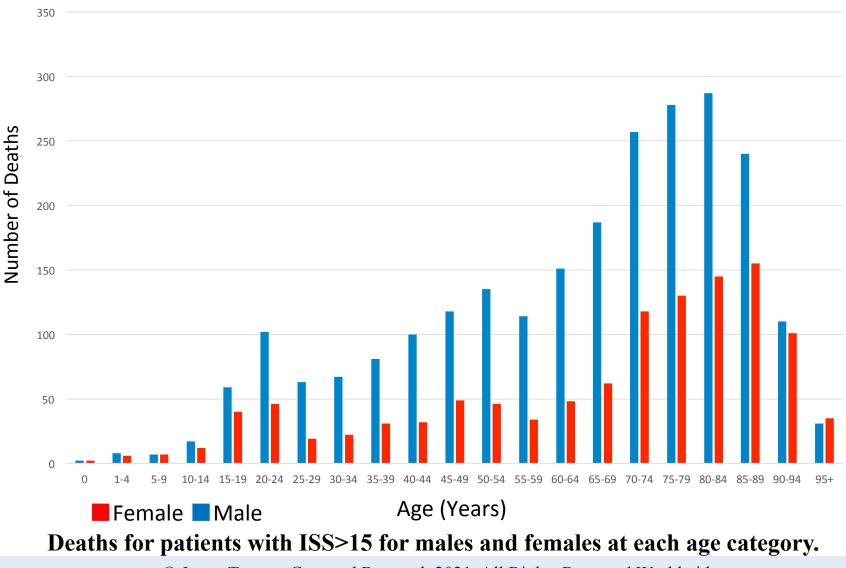




**Deaths for patients with ISS<=15 for males and females at each age category.** 



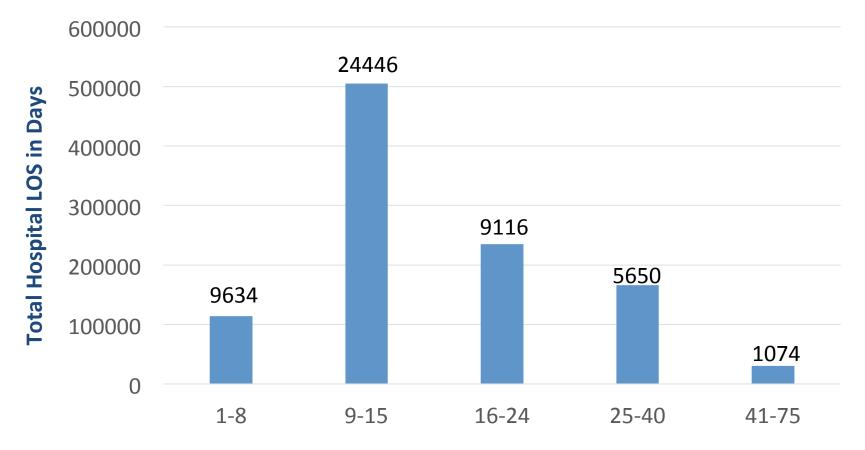
#### **Deaths by age and gender (ISS>15)**







N=49920



**ISS Range** 

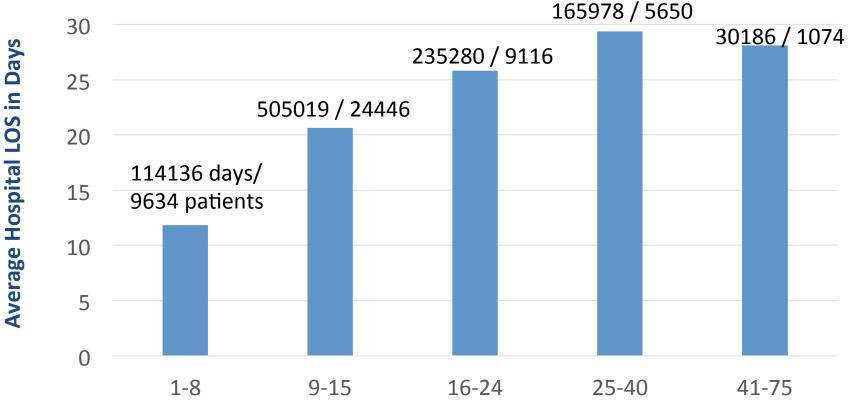
Excluded: LOS<0 or >365; ISS unknown

Proportional distribution of total hospital length of stay for patients, grouped by ISS range.









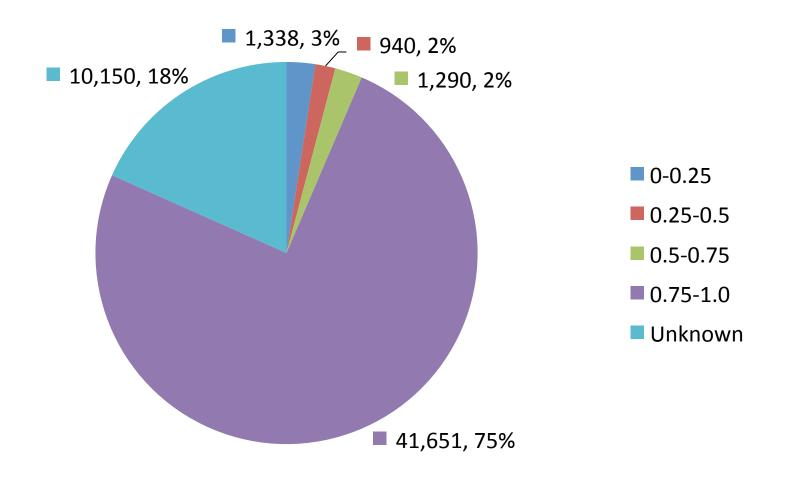
#### **ISS Range**

Excluded: LOS<0 or >365; ISS unknown

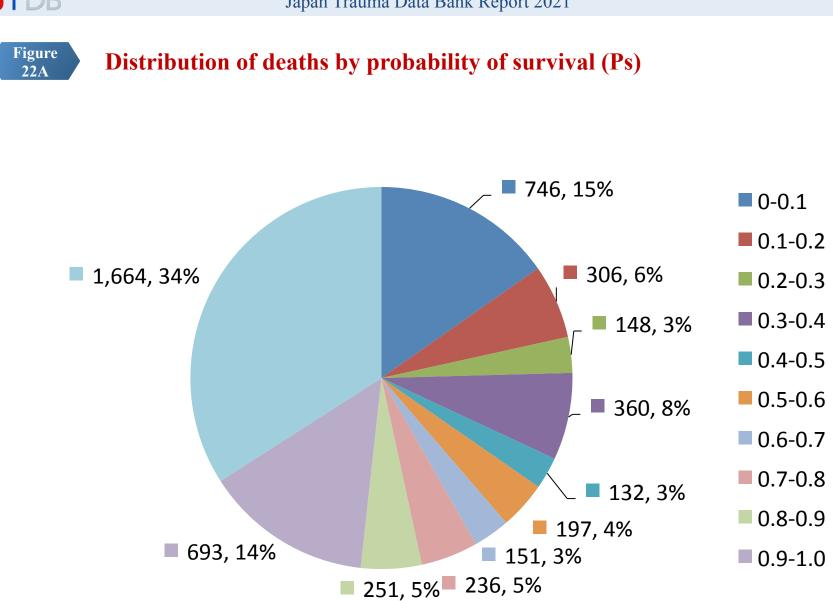
Average hospital length of stay for each category of ISS range. (Average hospital length of stay = total hospital length of stay for each ISS range divided by the total number of patients).



**Figure** 21 Distribution of patients by probability of survival (Ps)

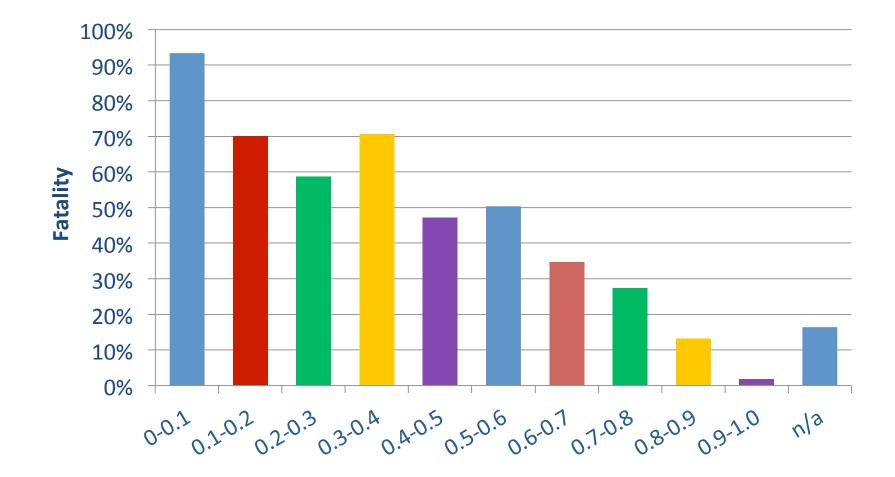












#### **Probability of survival**



Figure 23

#### The number of patients in traffic accidents by types of vehicle and age

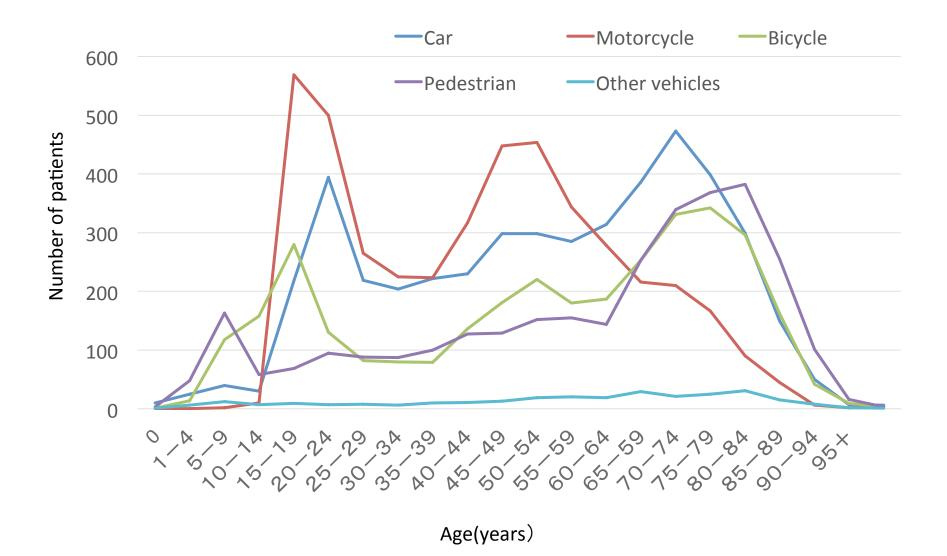
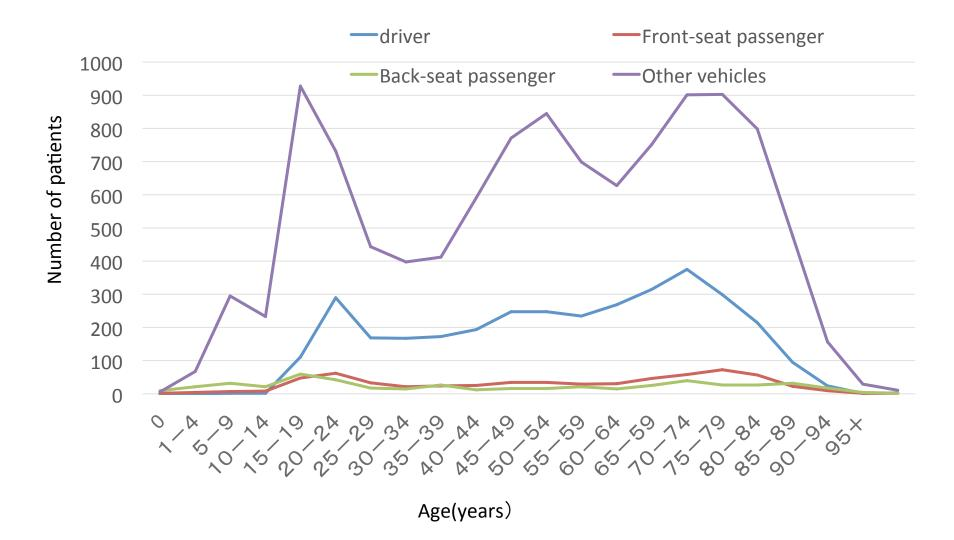




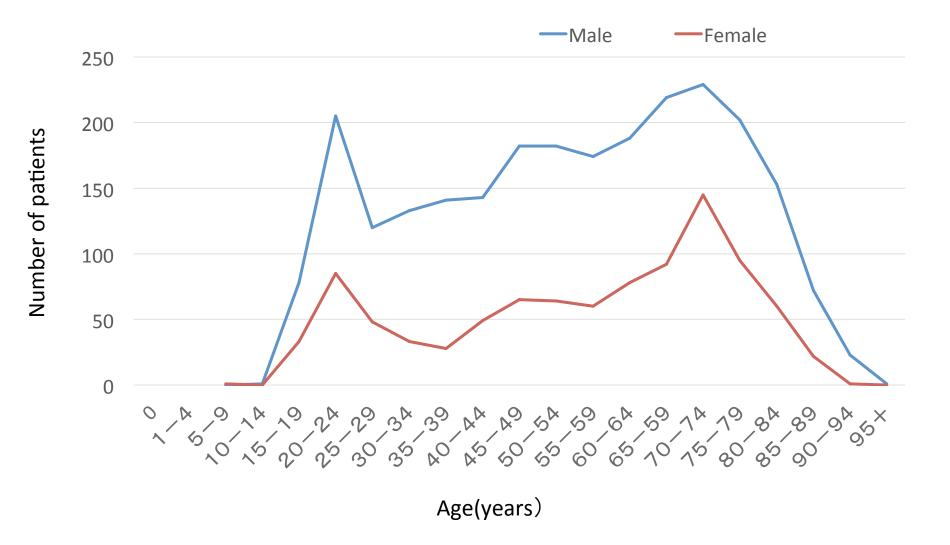
Figure 24

**The number of patients in car accident by driver and passengers and age** 





# **Figure** 25 The number of patients in car accident (driver) by gender and age



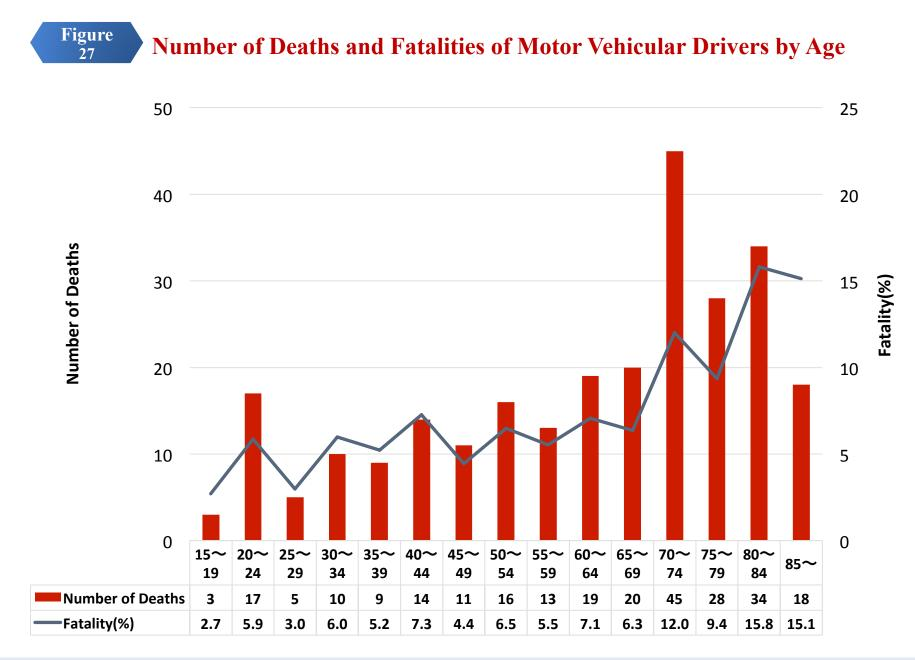


## The number of patients in car accident (passenger) by gender and age

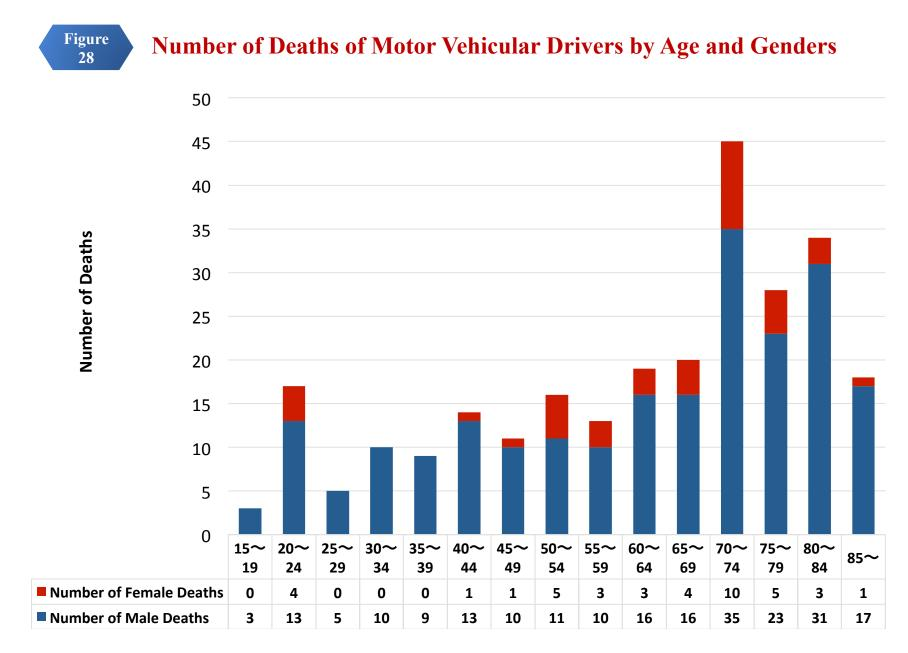


Age(years)



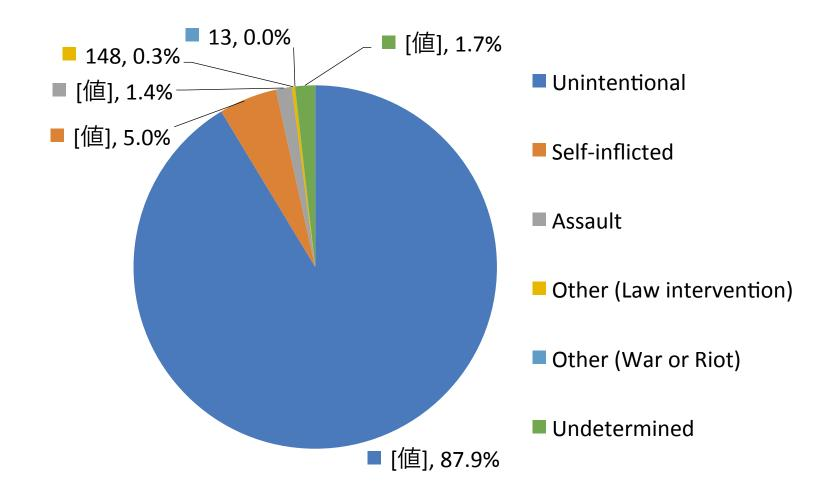






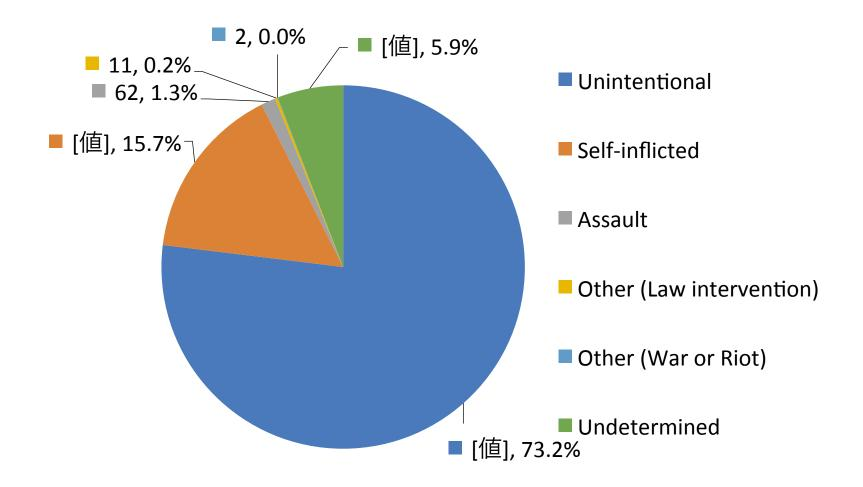


Proportional distribution of registered patients, groped by intent

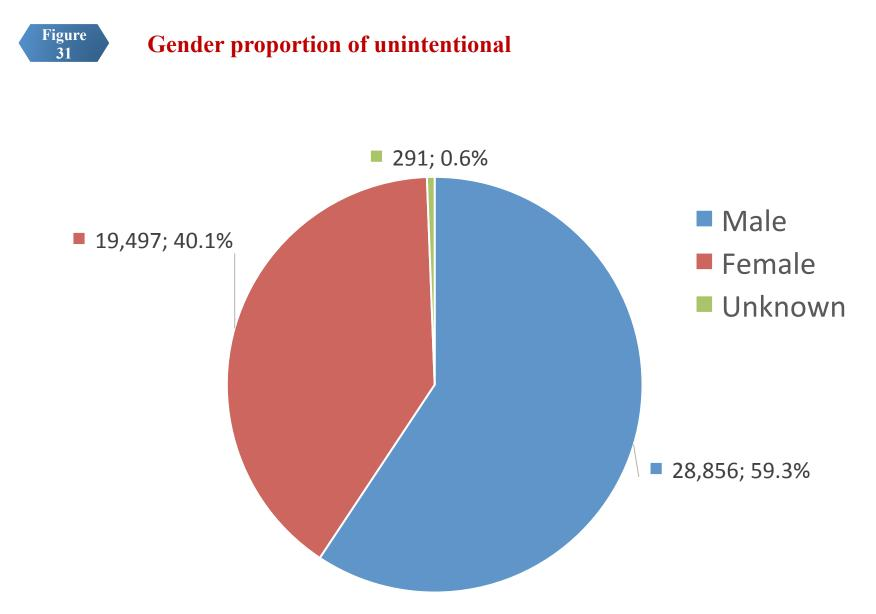






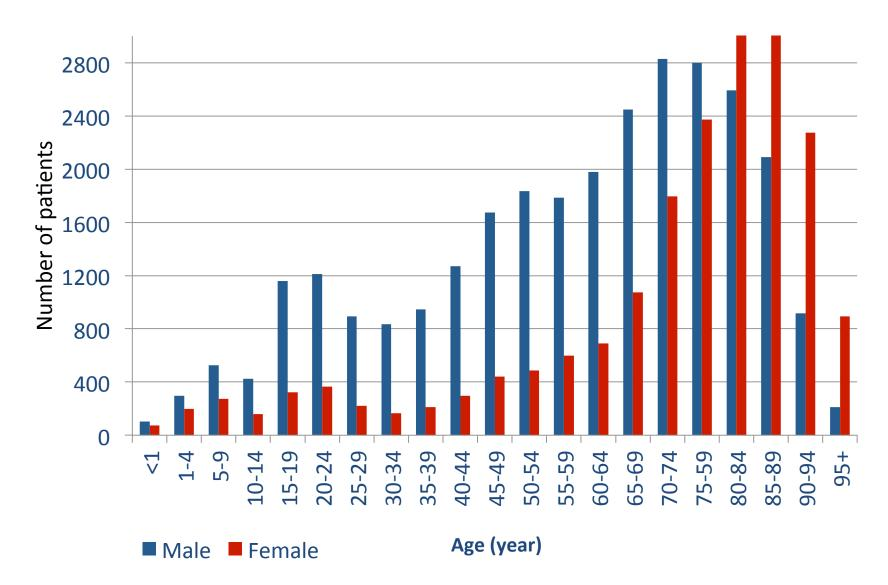






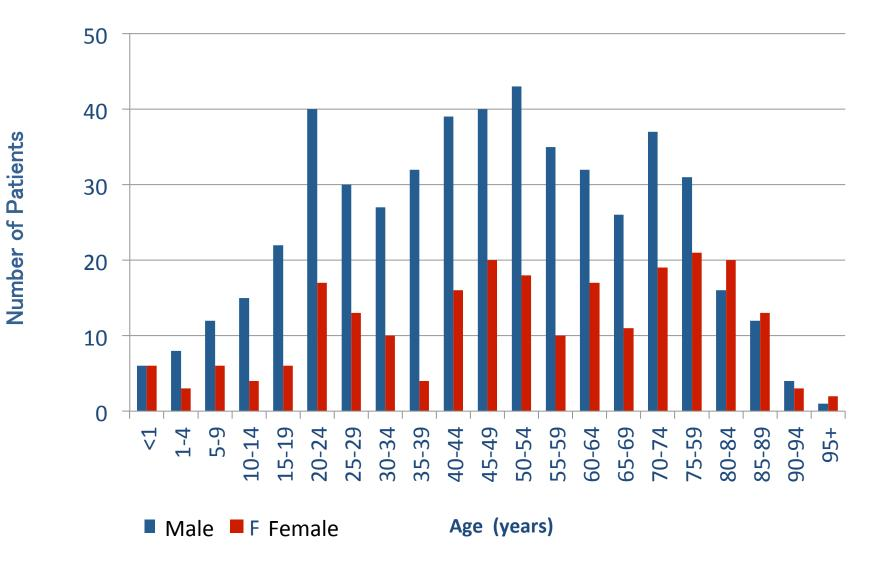






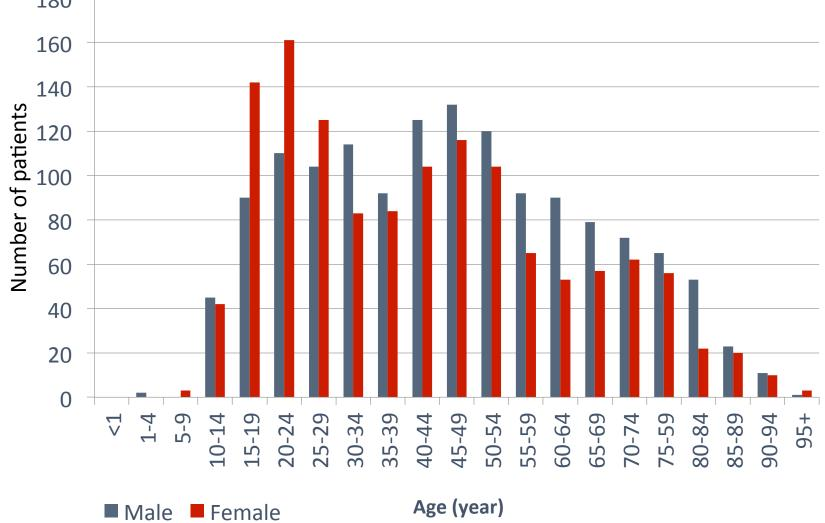




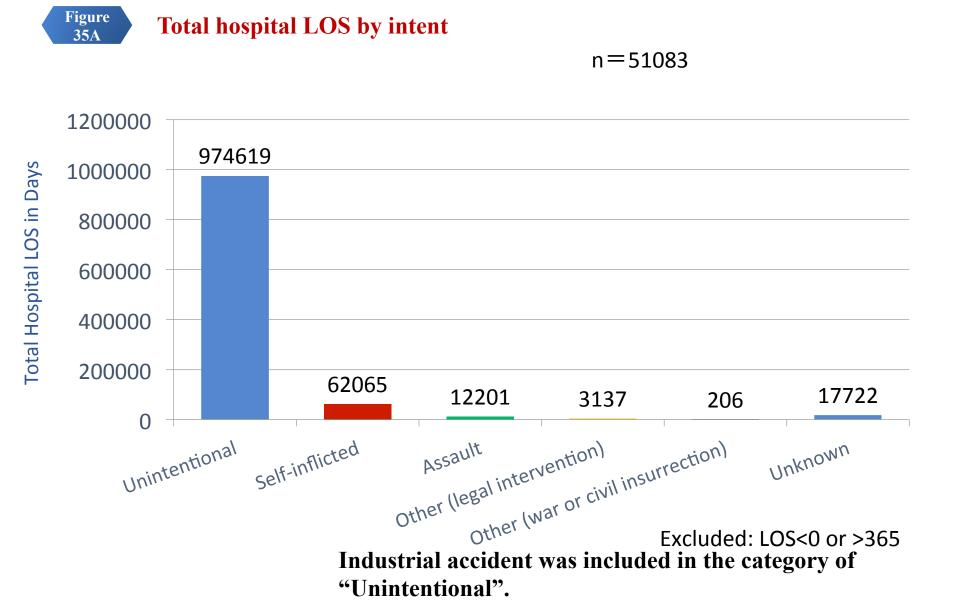




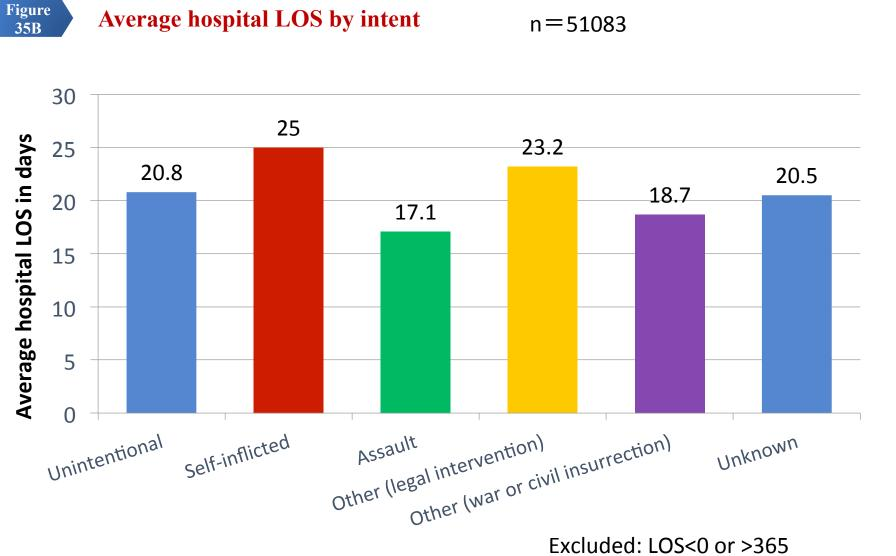










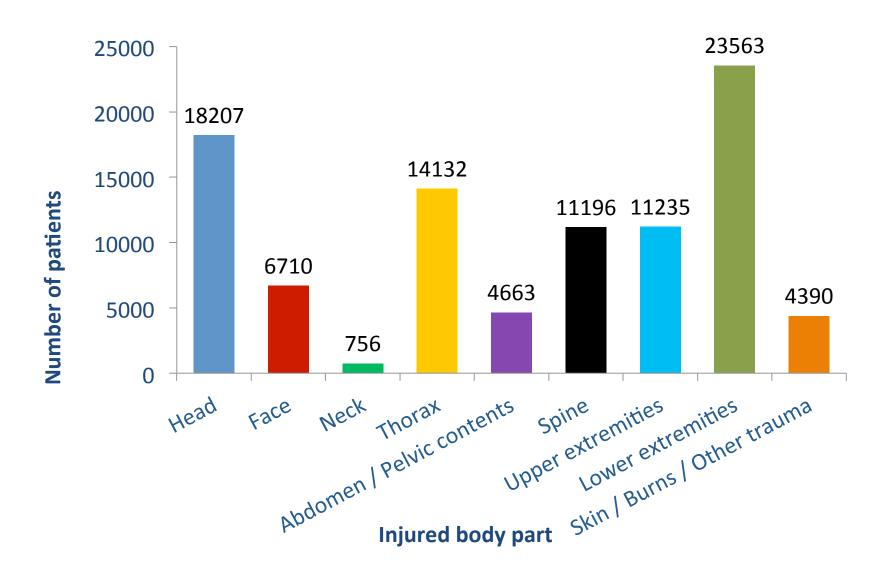


Average hospital length of stay in days = total hospital length of stay divided by the number of patients by intent.

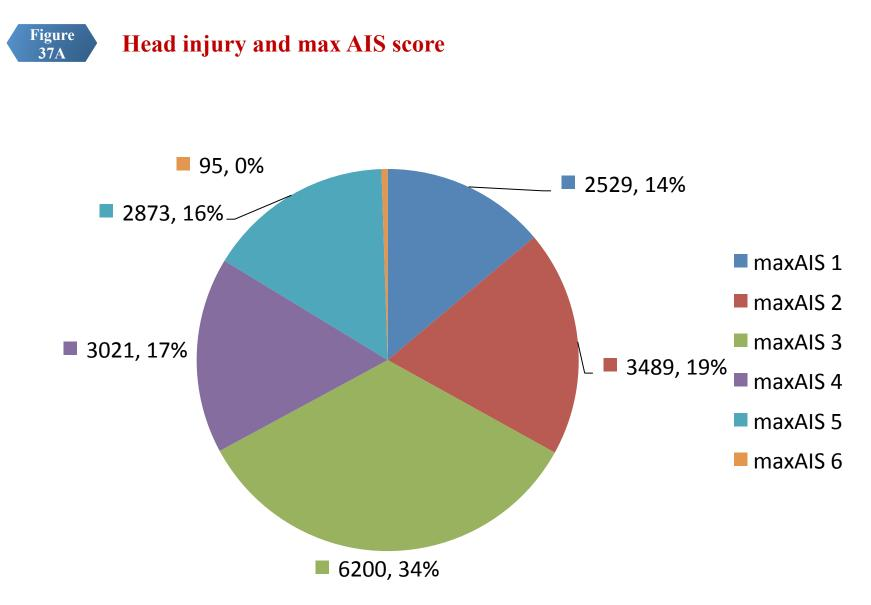


36

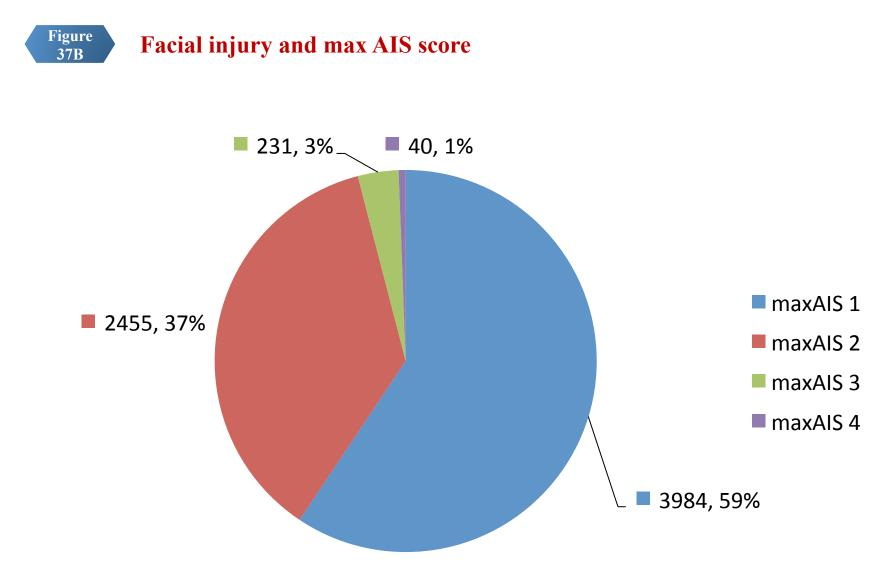
Number of patients with injured body parts based on AIS



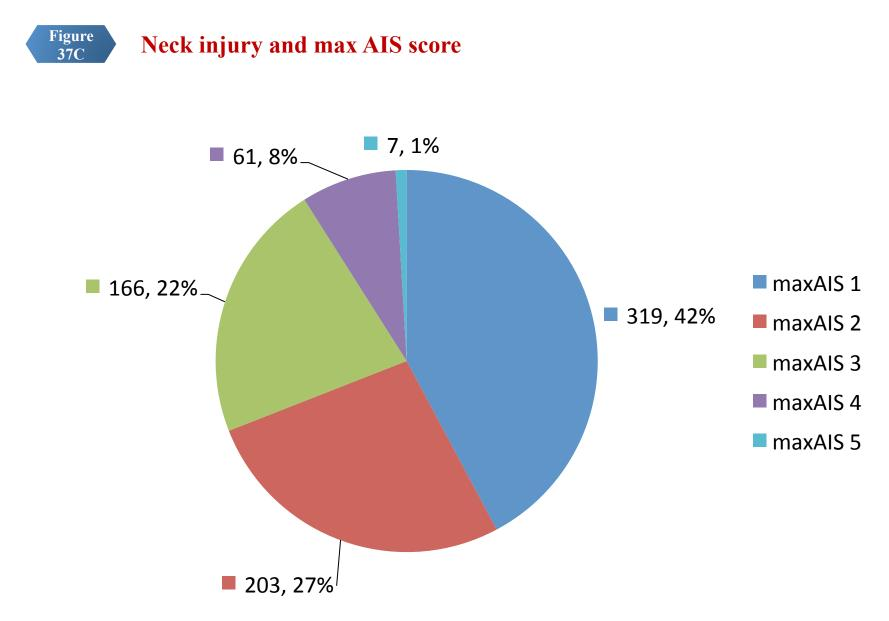






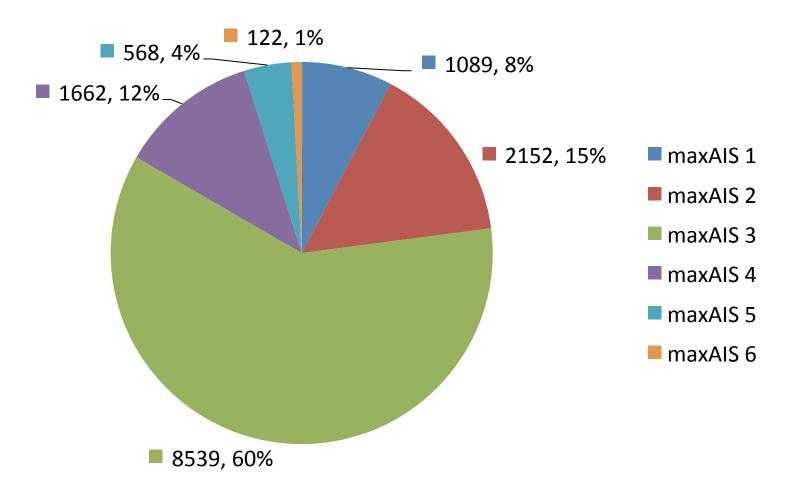






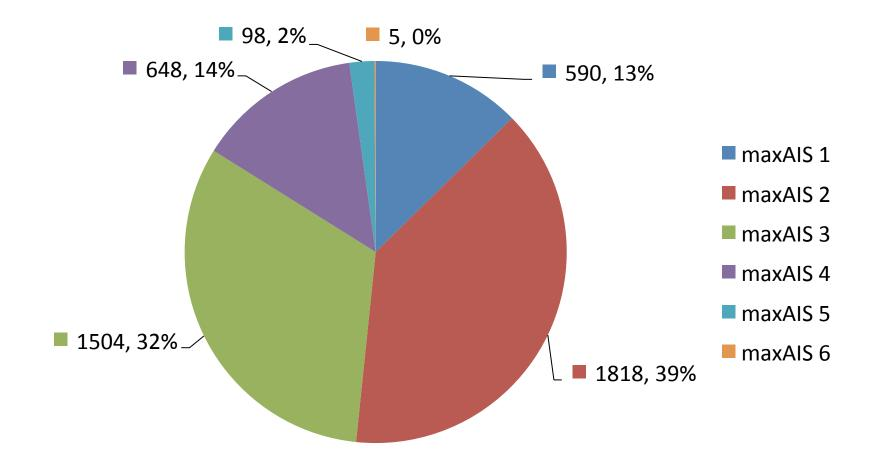




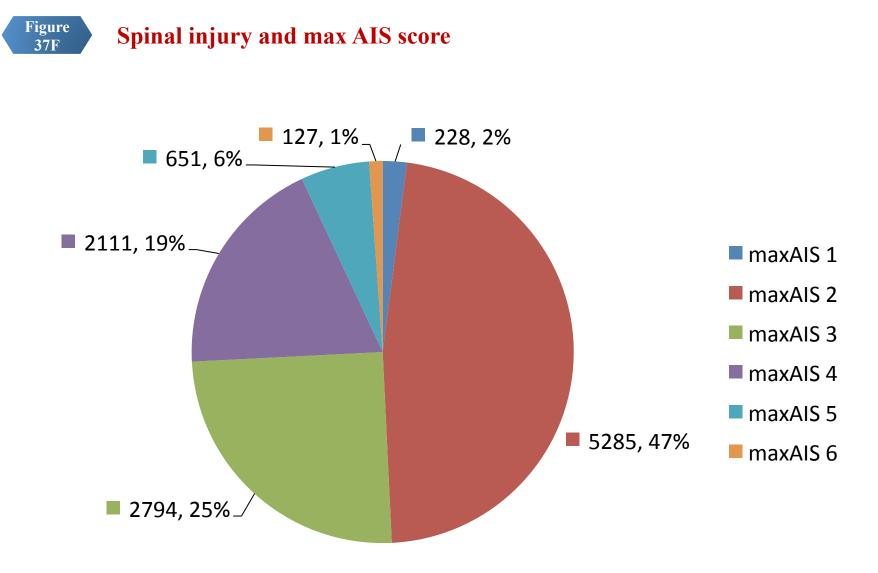






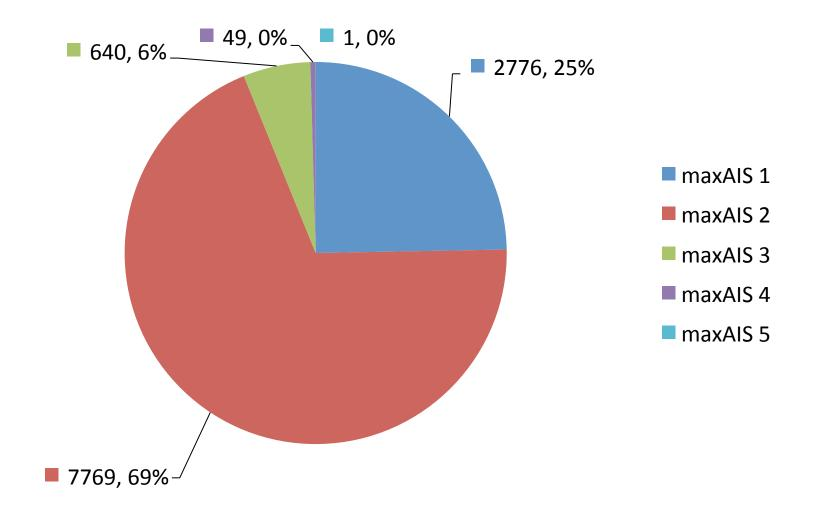






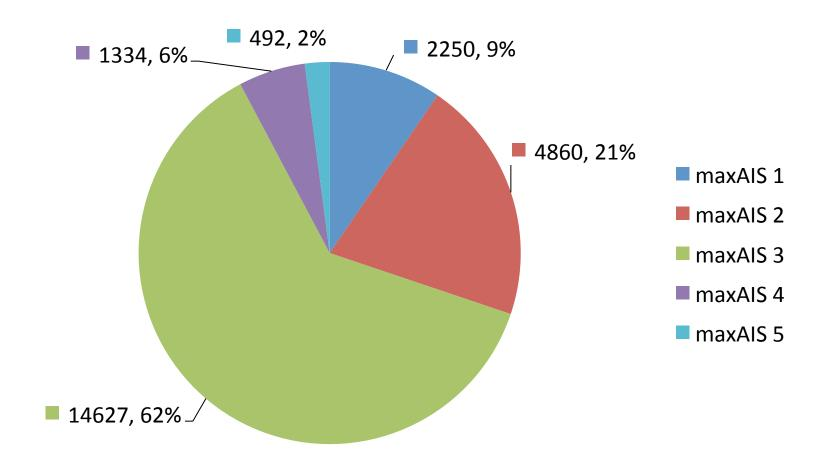




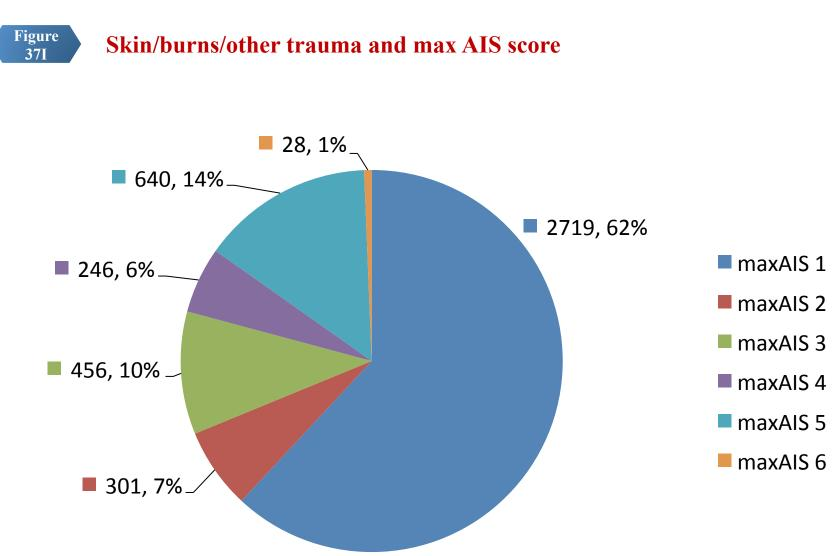




**Figure** 37H **Injury of lower extremities and max AIS score** 

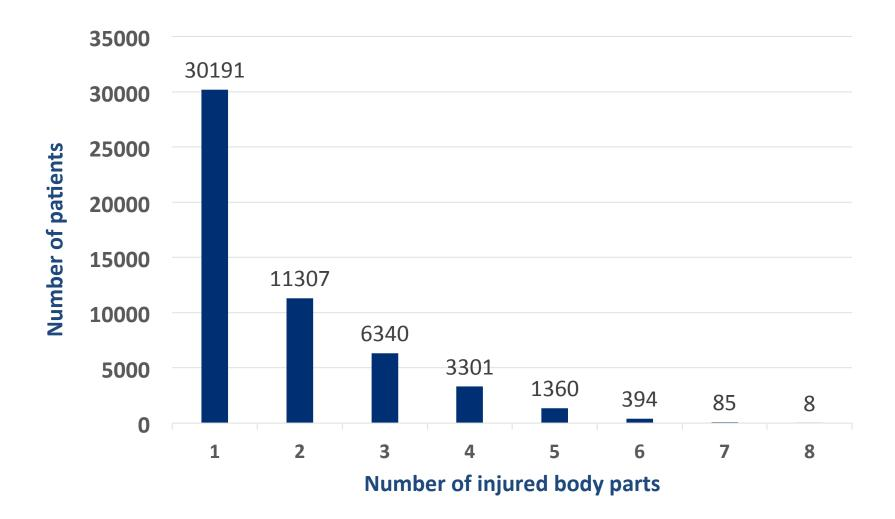








Number of patients and injured body parts based on AIS





### JAPAN TRAUMA DATA BANK REPORT 2022021019.1-2020.12)

December, 2021



The Japanese Association for Acute Medicine Trustee: Tetsuya Sakamoto, MD Chairman: Naoto Morimura, MD The Japanese Association for the Surgery of Trauma **Trustee: Daizoh Saitoh, MD** Chairman: Yasufumi Miyake, MD **Task Force:** Tomokazu Abe, MD Jun Oda, MD Akio Kimura, MD Yuichiro Sakamoto, MD Atsushi Shiraishi, MD Keiji Tanaka, MD Hideo Tohira, MD Shinji Nakahara, MD Munetaka Hayashi, MD Tomohiko Masuno, MD Yasufumi Miyake, MD Yoshihiro Yamaguchi, MD Keiki Shimizu, MD Makoto Aoki, MD